Rural "Adjacent Possible" Innovation: Systems Thinking for Collective Impact, Beyond the Health Sector

Presented to the

Iowa Center for Rural Health and Primary Care Advisory Committee

March 7, 2016
The University of Iowa College of Public Health
Iowa City, IA

Charles W. Fluharty
President & CEO
Rural Policy Research Institute





Four Rural Considerations

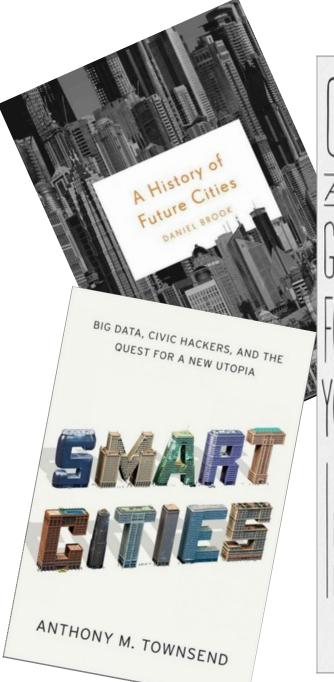
I. Our "Disruptive Milieu"

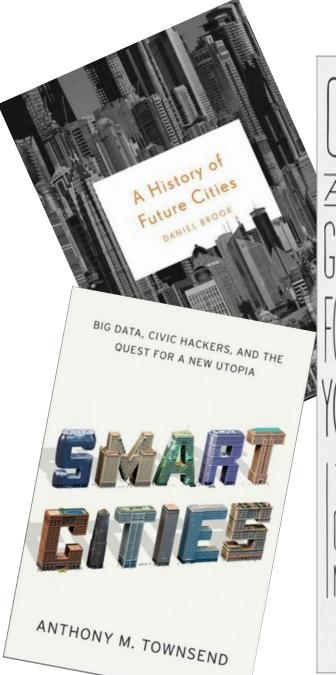
II. Systems Thinking Re: Rural Advantage

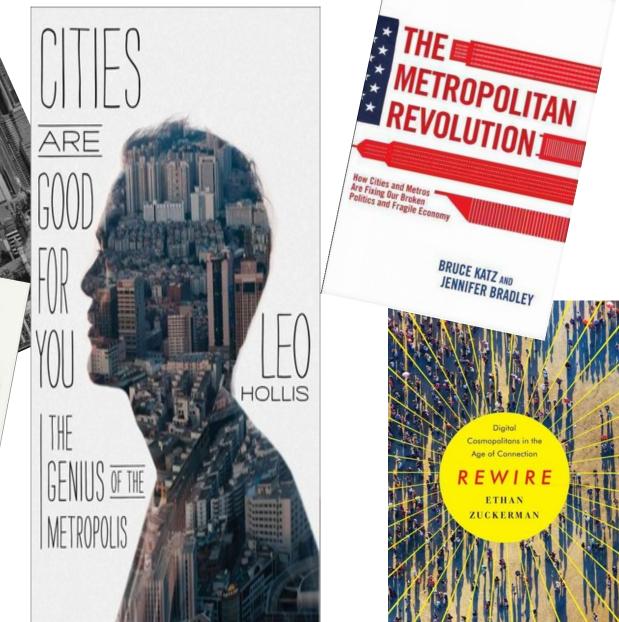
III. Regional Rural Innovation

IV. New Rural Opportunities









BRUCE KATZ AND

JENNIFER BRADLEY

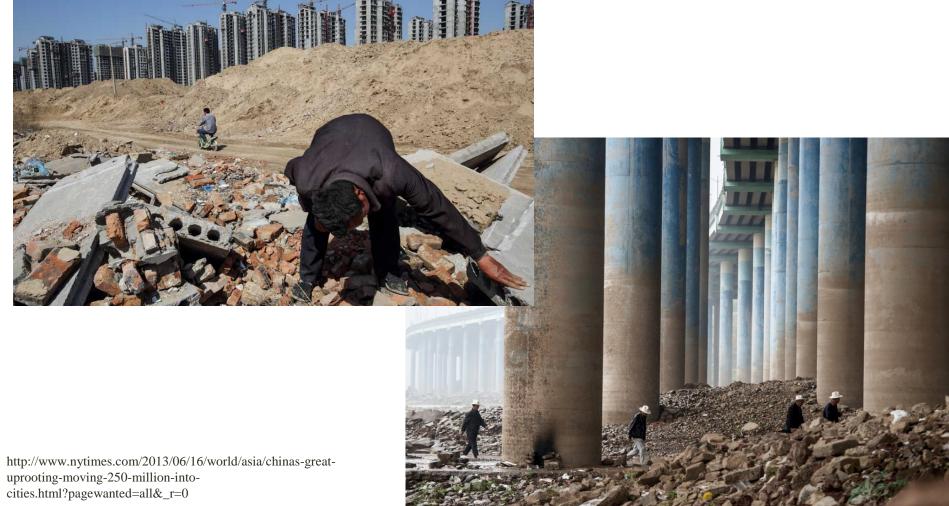
Cosmopolitans in the Age of Connection

REWIRE ETHAN ZUCKERMAN

LEAVING THE LAND

China's Great Uprooting: Moving 250 Million Into Cities

Articles in this series look at how China's government-driven effort to push the population to towns and cities is reshaping a nation that for millenniums has been defined by its rural life.






II. Systems Thinking Re: Rural Advantage



Eight Forms of Rural Wealth / Health





The Framework for Regional Rural Innovation



Critical Internal Considerations

- Wealth Creation, Intergenerational Wealth Retention, and Appropriate Wealth Distribution
- Youth Engagement, Retention, and Leadership Development
- Social Inclusion and Social Equity Considerations
- Specific Attention to Social Mobility and Inequality



What is Demanded?

- 1. Asset-based development
- 2. Regional frameworks
- Regional Innovation Policies Which Align Rural and Urban Interests
- 4. Support for New Intermediaries



- 5. Attention to Working Landscapes
- 6. Bridging Innovation and Entrepreneurship Support Systems, Across the Rural/Urban Chasm
- 7. Addressing Spatial Mismatch in Key Sectoral Alignments
- 8. Innovative and Linked Investment Approaches Which Enhance Jurisdictional and Cross-Sectoral Collaboration

Three Questions:

Innovating What?

Diversifying How?

Transitioning Where?



Innovating What?

How "we" consider "us"

How we "see" our region

How we "consider" our options

How we support the "connectors"



Diversifying How?

In our vision of the future

In our sense of possibility

In our actions and alignments

In our new collaborations

In our narrative and networks



Transitioning Where?



StanfordSOCIAL INNOVATION Review

Informing and inspiring leaders of social change

WEBINARS



SOCIAL ENTREPRENEURSHIP

BUSINESS

MAGAZINE

GLOBAL ISSUES

GOVERNMENT

BOOKS

NONPROFITS SUPPLEMENTS PHILANTHROPY

EVENTS

REPRINTS

STANFORD PACS

NONPROFIT MANAGEMENT

Collective Impact

BLOG

Large-scale social change requires broad cross-sector coordination, yet the social sector remains focused on the isolated intervention of individual organizations.

SHARE

PRINT

DOWNLOAD

ORDER REPRINTS

COMMENT

By John Kania & Mark Kramer | 90 @ | Winter 2011

S ee also

Google™ Custom Search

Free Weekly eNewslet

Your email address

Latest Newsletter

SSIR Digital Edition

View eBook or download PDF

SELE

Five Conditions for Collective Impact Success

I. Common Agenda

Shared vision for change

II. Mutually Reinforcing Activities

Differentiated, but still coordinated

III. Backbone Organization

 Serves entire initiative, coordinating participating organizations, firms and agencies



Five Conditions for Collective Impact Success (cont'd)

IV. Continuous Communication

Consistent, open, unmediated

V. Rigorous and Shared Measurement

 Collecting predictive indicators, regional data: then measuring ongoing results consistently

















WELCOME RESOURCES JOB LISTINGS BIDDING NEWS & EVENTS STAFF GRANTS VISIT ARI

ANNOUNCEMENTS

NEWS

01

KVEC BOARD MEETING

SEPT 23TH@ KVEC

OCT 28TH@ EXPO CENTER in PIKEVILLE

02

2ND ANNUAL PROMISING PRACTICES SUMMIT

@Eastern KY Expo Center in Pikeville, KY

OCTOBER 28TH, 2015 beginning @ 8:30am

Click here to Register

#ARIpromise15





Eastern Kentucky Expo Center, Pikeville, KY October 28, 2015 8:30a.m. till 3:30p.m.



The Summit will showcase learning innovation taking place across the east Kentucky region as a direct result of the Race to the Top-District Grant awarded to Kentucky Valley Educational Cooperative and 17 outstanding rural school districts. Join the Summit Virtually by logging into 2015 KVEC Area Fall Gathering for Students and Their Families with Hearing and Vision Losses

September 22, 2015

KVEC will be hosting the Fall Gathering for Students and Their Families with Hearing and Vision Losses on October 16th, 2015. This event will be held...

2014 KVEC TRANSITION FAIR

March 27, 2014, Heather Hall an...

View Photo Gallery
Special Thanks to those
districts that participated
by bringing their students
to the fair: Floyd, Leslie,
Letcher and Perry.





Building Thriving Communities

We connect communities with the resources to grow in economic, civic and social health.







What is the Hub? Recent News Search



"All great truths begin as blasphemies."

--George Bernard Shaw



IV. New Rural Opportunities

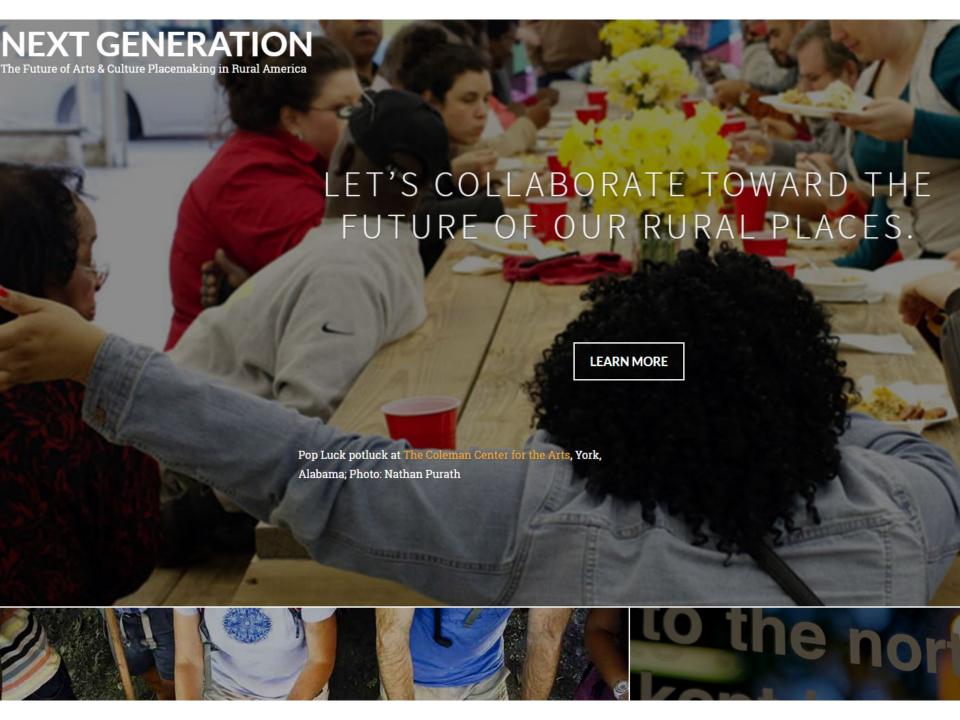
Culture of Health

Creative Placemaking (<u>ruralgeneration.org</u>)

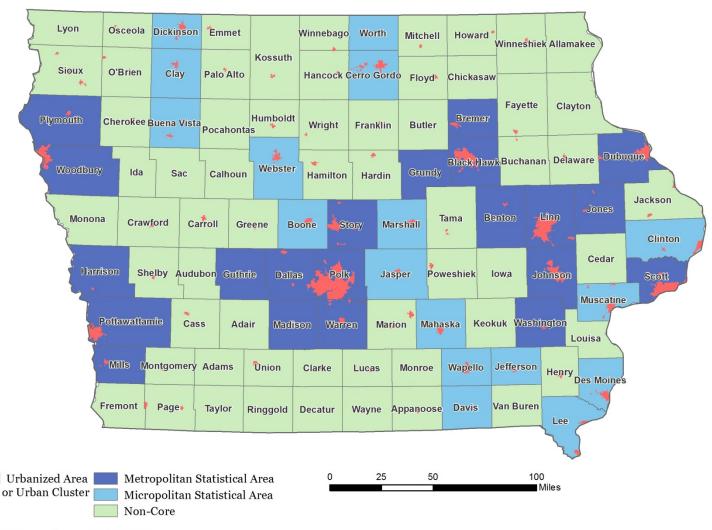
Section 6025: New Farm Bill

Unique Iowa Advantages





Core Based Statistical Areas and Urbanized Areas/Urban Clusters in Iowa



Data Sources: U.S. Census Bureau, 2012 TIGER/Line. Office of Management and Budget. U.S. Census Bureau, Februrary 2013 CBSA Deliniations Special Release.

Note: Alaska and Hawaii not shown to scale

Map created by the Center for Applied Research and Environmental Systems, August 2013.

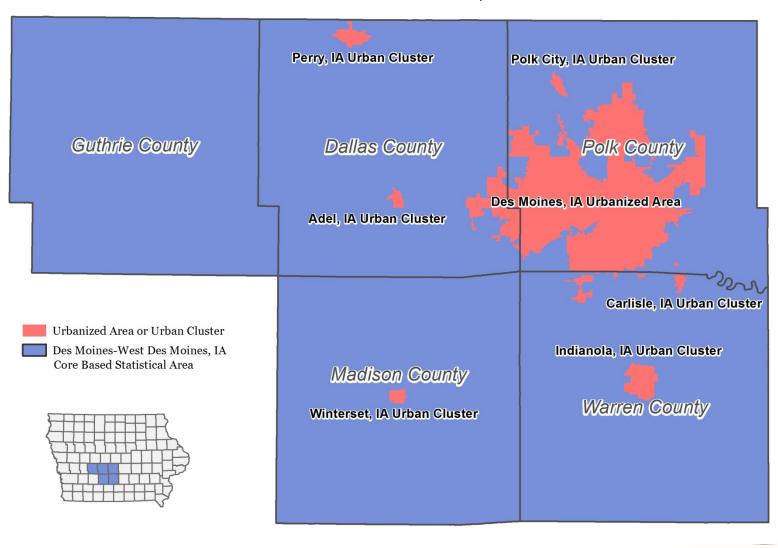


Iowa Population Dynamics, 2010

Percent of Iowa Population by CBSA and Rural/Urban Status, 2010					
	UA	UC	Rural	Total	
Metropolitan	100.0%	15.9%	33.7%	57.3%	
Micropolitan	0.0%	45.8%	17.0%	16.4%	
Noncore	0.0%	38.2%	49.3%	26.3%	
	100.0%	100.0%	100.0%	100.0%	
33.7% of the rural	population is in Met	tropolitan Areas			
Sources: U.S. Census	s Bureau and OMB				



Urbanized Areas and Urban Clusters in the Des Moines-West Des Moines, IA CBSA



Data Sources: Office of Management and Budget, U.S. Census Bureau, February 2013 CBSA Delineations Special Release. U.S. Census Bureau, 2012 TIGER/Line.



Map created by the Center for Applied Research and Environmental Systems, August 2013.



Population Dynamics, 2010 Des Moines Metropolitan Area

County	% Urbanized Area	% Urban Cluster	% Rural
Dallas County	53.1%	16.3%	30.6%
Guthrie County	0.0%	0.0%	100.0%
Madison County	0.0%	32.2%	67.8%
Polk County	94.3%	0.8%	4.9%
Warren Warren	19.2%	38.9%	42.0%
Total Des Moines Metro Area:	79.0%	6.5%	14.5%
Sources: U.S. Census Bureau and O	MB		







Charles W. Fluharty

cfluharty@rupri.org

President & CEO

Rural Policy Research Institute

Clinical Professor

Iowa Institute of Public Health Research and Policy

University of Iowa College of Public Health 145 N.

Riverside Drive

Iowa City, IA 52242

(319) 384-3816

http://www.rupri.org/